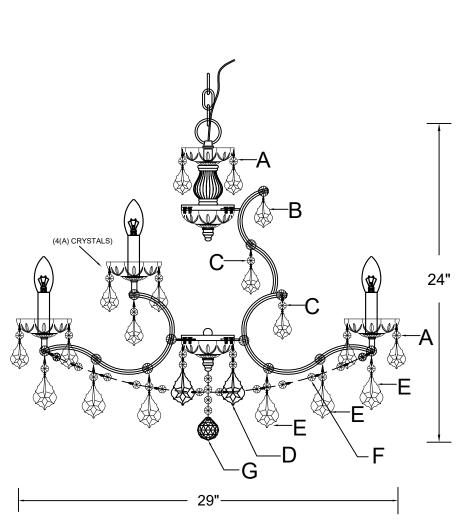


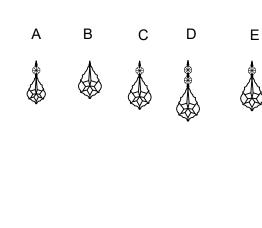


LIGHTING THE WAY FOR SIXTY YEARS

ASSEMBLY INSTRUCTION MODEL #4456-GA-CL-MWP



DETAILED ILLUSTRATION





G

F



All electrical components must be installed by a licensed electrician in accordance with the National Electric Code and the appropriate local electrical codes.

You will need 12-Candelabra Base Bulb

40 Watts Recommended 60 Watts Max

USE LED BULBS FOR EXTENDED USE

The fixture is dry rated

How to Install

1.Do a complete inventory of all parts and components before you start installing.

- 2.Screw the top glass dish & Loop on the coupling.
- 3.Place the glass dish and small metal dish over the bottom metal cover and secure with the finial.
- 4.After safety attaching fixture into outlet box, install bobeches, bulbs (not included) and proceed to connecting the power.
- 5.When you begin to dress the fixture,start with packet labeled(A).
- 6.IMPORTANT: Apply crystal sets in alphabetical order.

Crystal Sets

- A. 52Sets. (1)14mm + AS20-2"
- B. 4Sets. AS20-2.5"(No Jewel)
- C. 12Sets. (1)14mm + AS20-2.5"
- D. 4Sets. (2)14mm + AS20-2.5"
- E. 24Sets. (1)14mm + AS20-2.5"
- F. 8Sets. (14)14mm
- G. 1Piece. (4)14mm + AS8-40mm Ball

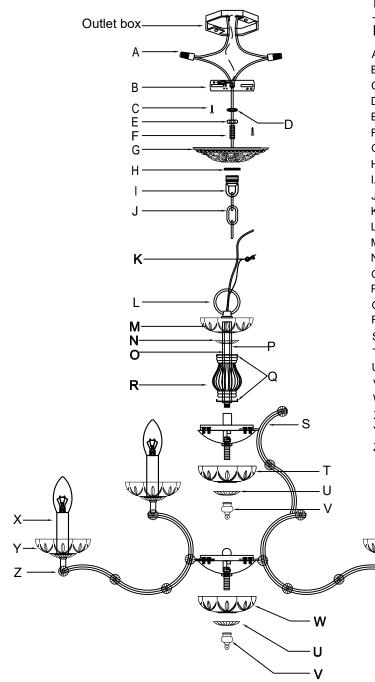
WARNING: This product can expose you to Lead, which is known to the State of California to cause cancer and/or birth defects or reproductive harm. For more information go to www.P65Warnings.ca.gov

CRYST®RAMA



LIGHTING THE WAY FOR SIXTY YEARS

PART NUMBER MODEL #4456-GA-CL-MWP



Part Number

Part Numbers

- A. (2)-Wire Connector
- B. (1)-Mounting Plate
- C. (2)-Outlet Box Screws
- D. (1)-Lock Washer
- E. (1)-Hex Nut
- F. (1)-Nipple
- G. (1)-Canopy; w5" x h1" (XFB4454GACAN5IN)
- H. (1)-Collar Ring
- I. (1)-Collar Loop
- J. (1)-Chain; 72", 4mm (XFB4454GACHA4MM)
- K. (1)-Ground Wire
- L. (1)-Loop
- M. (1)-Top Glass Dish Ø4", 13mm hole, 4pin(XFB4456DIBOB4IN)
- N. (1)-Metal Dish
- O. (1)-Thread
- P. (1)-Metal Sleeve
- Q. (2)-Metal Dish
- R. (1)-Glass Column
- S. (1)-Frame
- T. (1)-Middle Glass Dish Ø4", 11mm hole (XFB4455DIBOB4IN)
- U. (2)-Metal Dish
- V. (2)-Finial (XFB4454CHFIN)
- W. (1)-Bottom Glass Dish; Ø4", 11mm hole, 4pin (XFB4454GABOB4IN)
- X. (12)-Candle Sleeve; h3" (XFB4452GACDL3IN)
- Y. (12)-Bobeche; Ø4", 24mm hole, 4pin (XFB4454GABOB4IN)
- Z. ()-Rosette

PART BAG I : Includes Parts A, C

PART BAG II: Includes Parts B, D, E, F, H, I